## **PMEX UPDATE**





WTI





MESICO.	ı
	1
RISK	ı
	ı
.75%	ı

Entry 72.42 - 71.62

Stoploss 73.32

SELL

SELL

Take Profit 70.2 - 69.32

Take Profit

1960 - 1940

The scrip has broken down its 4-hourly 50MA support at 71.62 and trading below it. 50MDA resistance resides at 74.40 while RSI resides at 43.

5 9	GOLD	RISK
	1 077 05	_0 18%

1.977.95

-0.18%

Entry 1990 - 1985

Stoploss 1.995.0

The scrip has 50DMA resistance at 1995 while RSI stands near 44.

PLATINU	NA O		1	
PLATINO	RISK	Entry	Stoploss	Take Profit
1,070.2	-0.17%	1083 - 1075	1,090.83	1058 - 1045


The scrip 4-hourly 50MA resistance at 1083 while the 50DMA support resides at 1045. Breaking it would further drag it down.

	COPPER	WITH			
臺	COPPER	RISK	Entry	Stoploss	Take Profit
	3.70	-0.90%	3.75 - 3.72	3.77	3.65 - 3.6

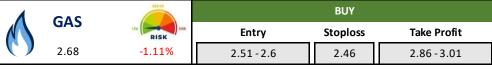
Copper Futures has 4-hourly 50MA resistance near 3.75 while 200DMA resistance is at 3.81. RSI stands at 38.

	DOW	HITTO			
DOW DOW	RISK	Entry	Stoploss	Take Profit	
-	33,471	-0.07%	33382 - 33431	33,329	33564 - 33717

The scrip has 4-hourly 200MA resistance at 33717. The 4-hourly 50MA support resides at 33431 while 50DMA support is at 33382. RSI stands at 49.



The scrip has broken down its 4-hourly 50MA support at 75.64 and trading below it. 50DMA resistance resides at 78.82. RSI resides at 42.



The 4-hourly RSI is over bought and stands above 74, so profit-taking can be seen. 50DMA support resides at 2.28.

	SILVER	MIRITA		SELL	
ERSFINE	SILVER	RISK	Entry	Stoploss	Take Profit
1 OUNCE	23.88	-0.75%	24.28 - 24.06	24.45	23.64 - 23.35

The scrip has 4-hourly 50MA resistance at 24.28 while 50DMA resistance resides at 24.38. RSI resides at 40.

$\alpha$	COTTON	METTER	BUY				
	COTTON	RISK	Entry	Stoploss	Take Profit		
9	86.89	0.30%	85.64 - 86.19	85.14	87.88 - 88.85		

The scrip has 200DMA resistance at 87.88. Breaking it would further push it upward. The 4-hourly RSI stands near 69.




The 4-hourly RSI is at 62 while 4-hourly 50MA support resides at 4160.

Abbasi and Company (Private) Limited

<sup>\*</sup> The risk meter is the graphical representation of the probability of the success of the trading signal.

## PMEX UPDATE





The scrip is over-bought and RSI stands at 71,s o profit-taking can be seen. 4-hourly 50MA support resides at 13555.

EUR-USD	RESUS		SELL	
EUR-USD	RISK	Entry	Stoploss	Take Profit
1.0820	0.11%	1.087 - 1.084	1.0897	1.077 - 1.07

The scrip has 4-hourly 50MA resistance at 1.087 while RSI stands above 40.

The 200DMA support is at 137.14 while RSI stands at 63.

GBP-USD	65317.0	SELL			
GDP-U3D	RISK	Entry	Stoploss	Take Profit	
1.2458	0.16%	1.25 - 1.247	1.2539	1.241 - 1.237	

The scrip has 50DMA support at 1.241. Breaking it would further drag it down. 4-hourly 50MA resistance is at 1.25 while a death cross can be seen in 4-hourly candle. RSI stands above 47.

## **Major Headlines**

### Oil slips as U.S. debt caution offset supply concerns

contract, fell 45 cents, or 0.6%, to \$71.24. The June WTI see more... Futures eased 0.1%. In the week ahead, market see more...

## Gold steadies below \$2,000 as debt ceiling talks continue, Fed USD/JPY Price Analysis: Sellers attack previous resistance with in focus

Gold prices moved little in early trade on Monday as markets USD/JPY holds lower ground near 137.70-60 as it prods the continue talks over avoiding a U.S. default later in the see more...

### Dow futures trade lower, debt ceiling remains in focus

Oil prices slipped on Monday as caution around the U.S. debt U.S. stock futures were trading lower during Sunday evening ceiling talks and concerns about demand recovery in China as traders monitored continuing debt ceiling negotiations in offset support from lower supplies from Canada and OPEC+ the U.S., with President Joe Biden and House Speaker Kevin producers. Brent crude futures fell 48 cents, or 0.6%, to \$75.10 McCarthy scheduled to continue talks later in Monday's a barrel by 0201 GMT while U.S. West Texas Intermediate session. By 7:0.5pm ET (11:05pm GMT) Dow Jones Futures and (WTI) crude for July delivery, the more actively traded S&P 500 Futures were down 0.2% apiece while Nasdag 100

# eves on 137.10

awaited more talks between U.S. lawmakers over raising the multi-month-old support line, previous resistance, during early following mixed cues from the Federal Reserve. President Joe the previous day's U-turn from the highest levels since late MACD signals join the aforementioned resistance- see more...

# EUR/USD Price Analysis: Mildly bid above 1.0800 within bearish

EUR/USD bulls keep the reins around the intraday high surrounding 1.0825-30 as buyers cheer the upside break of the 100-DMA during Monday's Asian session. In doing so, the Euro pair stretches the previous day's recovery moves from the lowest levels in eight weeks while approaching the top line of a fortnight-long descending trend channel. It's worth see more...

## GBP/USD gathers strength for more upside above 1.2450 as Fed to pause policy-tightening spell

GBP/USD is oscillating above 1.2450 after a recovery move and is looking to extend its rally further as the Federal Reserve debt ceiling, with focus also remaining on monetary policy Monday morning in Europe. In doing so, the Yen pair extends (Fed) is considering a pause in the policy-tightening spell amid tight credit conditions by the United States regional banks. The Biden and House Speaker Kevin McCarthy are scheduled to November 2022. It's worth noting, however, that the bullish US Dollar Index (DXY) is hovering near its day's low around 103.00 as fears of a default by the US Treasury are see more...

Abbasiand Company (Private) Limited

BUY **USD-JPY** Entry Stoploss **Take Profit** 137.77 136.08 -0.16% 136.54 - 137.14 138.72 - 139.4

<sup>\*</sup> The risk meter is the graphical representation of the probability of the success of the trading signal.

## **ECONOMIC CALENDAR**



Event	Dates	Time	Currency	Importance	Actual	Forecast	Previous
ECB President Lagarde Speaks	20-May-23	12:00 AM	EUR	High Volatility			
PBoC Loan Prime Rate	22-May-23	6:15 AM	CNY	High Volatility	3.65%	3.65%	3.65%
Composite PMI	23-May-23	1:30 PM	GBP	High Volatility		54.6	54.9
Manufacturing PMI	23-May-23	1:30 PM	GBP	High Volatility		48	47.8
Services PMI	23-May-23	1:30 PM	GBP	High Volatility		55.5	55.9
Building Permits	23-May-23	5:00 PM	USD	High Volatility		1.416M	1.430M
Services PMI (May)	23-May-23	6:45 PM	USD	High Volatility		52.6	53.6
New Home Sales (Apr)	23-May-23	7:00 PM	USD	High Volatility		663K	683K
CPI (YoY) (Apr)	24-May-23	11:00 AM	GBP	High Volatility		8.3%	10.1%
BoE Gov Bailey Speaks	24-May-23	2:30 PM	GBP	High Volatility			
BoE Gov Bailey Speaks	24-May-23	6:00 PM	GBP	High Volatility			
Crude Oil Inventories	24-May-23	7:30 PM	USD	High Volatility		-0.920M	5.040M
FOMC Meeting Minutes	24-May-23	11:00 PM	USD	High Volatility			

Source: Investing.com

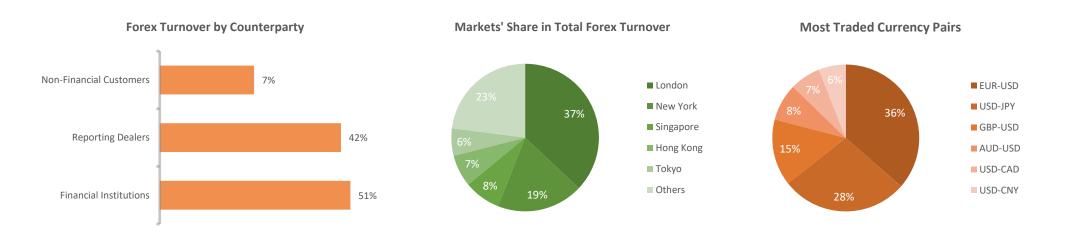
Abbasiand Company (Private) Limited

## **FOREX MARKETS' STATISTICS**





Note: This chart shows the normal forex trading times of all the major forex trading centers across the globe in Pakistan Standard Time.



Sources: ACPL Research, Forexmarkethours, Dailyfx, Ig

Abbasiand Company (Private) Limited

## **DISCLAIMER**

This report has been prepared by Abbasi and Company (Private) Limited and is provided for information purposes only. Abbasi and Company (Private) Limited (ACPL) is engaged in brokerage business of commodities futures in Pakistan and to provide the trading/ execution facility on Pakistan Mercantile Exchange (PMEX). There is risk of loss in trading in derivatives (futures). The author, directors and other employees of Abbasi and Company (Private) Limited and its affiliates cannot be held responsible for any loss in trading. Futures; futures on margin carries a high level of risk and may not be suitable for all investors. The high degree of leverage can work against the investor/ traders. Before deciding to invest in Commodity derivatives, you should carefully consider your investment objectives, level of experience, and risk appetite. The possibility exists that you could sustain a loss of some or all of your initial investment and therefore you should not invest money that you cannot afford to lose. You should be aware of all the risks associated with futures trading in commodities and other financial products. We take no responsibility for any loss made in investment on any instruments through us. In any event Abbasi and Company (Private) Limited, its affiliates, agents will not be liable to anyone for any loss made or action taken for investment/ trading. Abbasi and Company (Private) Limited, its affiliates, directors and employees cannot be held responsible for any loss in trading due to any problem in connectivity; failure of system; technical problem in the software or any other reason whatever.

All the reports/ recommendations/ trading calls/ opinions are advisory in nature and contains the opinions of the author, which are not to be construed as investment advices. The author, directors and other employees of Abbasi and Company (Private) Limited and its affiliates cannot be held responsible for the accuracy of the information presented herein or for the results of the positions taken based on the opinion

Derivatives trading involve substantial risk. The valuation of the underlying may fluctuate, and as a result, clients may lose their entire original investment. In no event should the content of this research report be construed as an express or an implied promise, guarantee or implication by, or from, Abbasi and Company (Private) Limited that you will profit or that losses can, or will be, limited in any manner whatsoever. Past results are no indication of future performance. The information provided in this report is intended solely for informative purposes and is obtained from sources believed to be reliable. Information is in no way guaranteed. No guarantee of any kind is implied or possible where projections of future conditions are attempted. Investments in securities market are subject to market risks, read all the related documents carefully before investing.

All rights reserved by Abbasi and Company (Private) Limited. This report or any portion hereof may not be reproduced, distributed, or published by any person for any purpose whatsoever. Nor can it be sent to a third party without prior consent of Abbasi and Company (Private) Limited. Action could be taken for unauthorized reproduction, distribution, or publication.

The research analyst, primarily involved in the preparation of this report, certifies that (1) the views expressed in this report accurately reflect his/her personal views about the subject commodity/index /currency pair and (2) no part of his/her compensation was, is or will be directly or indirectly related to the specific recommendations or views expressed in this report.

### **DISCLOSURE**

Following exchange rates are used to convert investment and profit values:

- USD/PKR: 285.82
- JPY/PKR: 2.07

To arrive at our Target Price, Abbasi & Company (Private) Limited uses following methods:

- Technical Analysis
- Fundamental Analysis

Furthermore, profit and returns are inclusive of all expenses including PMEX Fee, ACPL Fee & Sales Tax

#### RESEARCH DISSEMINATION POLICY

Abbasi & Company (Private) Limited endeavors to make all reasonable efforts to disseminate research to all eligible clients in a timely manner through either physical or electronic distribution such as email, fax mail etc. Nevertheless, all clients may not receive the material at the same time.

### PREPARED BY

Muhammad Salman Phone: (+92) 42 38302028 Ext: 116

EXI: 110

Email: salman@abbasiandcompany.com

### RESEARCH DEPARTMENT

6 - Shadman, Lahore Phone: (+92) 42 38302028; Ext: 116, 117 Email: research@abbasiandcompany.com web: www.abbasiandcompany.com

### **HEAD OFFICE**

6 - Shadman, Lahore Phone: (+92) 42 38302028 Email: support@abbasiandcompany.com web: www.abbasiandcompany.com